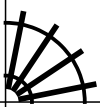


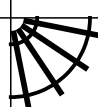







PUZZLE MADNESS

Daily Medium Train Tracks Puzzle for Sunday 20th January 2013

6	7	3	7	7	5	4	2	3	2	
										4
										3
										4
										2
										3
										7
										4
										9
										5
										5