











PUZZLE MADNESS

Daily Medium Train Tracks Puzzle for Tuesday 22nd November 2016

2	3	4	5	3	8	7	4	6	4	
										3
										7
										6
										7
										6
										4
										3
										4
										3
										3